AQAR: 2017 - 2018

ANNUAL QUALITY ASSURANCE REPORT 2017 – 2018

Periyar Statue in front of the Maia Buriding

PERIYAR E.V. R. COLLEGE (AUTONOMOUS)

TIRUCHIRAPPALLI – 620023

TAMIL NADU, INDIA

Name of the College :	Peri	ion of the IQAC – 2017 – 2018 yar E.V.R. College (Autonomous and Accredited) ee Course road, Khajamalai, Tiruchirappalli – 620 023
Chair Person	:	Dr. S. Rajendran , Principal, Periyar E.V.R. College
IQAC Coordinator	:	Dr. S. Ganga Associate Professor in Zoology
IQAC Members	:	 Dr. T.N. Ravi, Assistant Professor in Computer Science Dr. M. Balasubramanian, Assistant Professor in Statistics
Teaching members		 Dr. B. Senthilkumar, Assistant Professor in Statistics Dr. V. Masilamani Assistant Professor in Zoology Dr. K. Radha Associate Professor in Mathematics Prof. A. Mathivanan, Associate Professor in English Dr. S. PanneerArokiaraj Associate Professor in Computer Science Dr. Senthiladevi Assistant Professor in Vis.Com Dr. R. Rajendran Associate Professor in Economics Dr. C. Paramasivan Assistant Professor in Commerce
Nomince Administration	:	Mr. S. Rajkumar Bursar
Nominee Alumini	:	Dr. N. Anbusaravanan, Principal (Rtd), Arignar Anna Govt. Arts College, Musiri
Nominee Industrialist	:	Mr. N. Kanagasabapathy, Proprietor R.H. Metals, Tiruchirappalli
Members – Students	:	 Ms. K. Meena, I M.Sc Computer Science Mr. BharathiKannan, II M.Sc Zoology

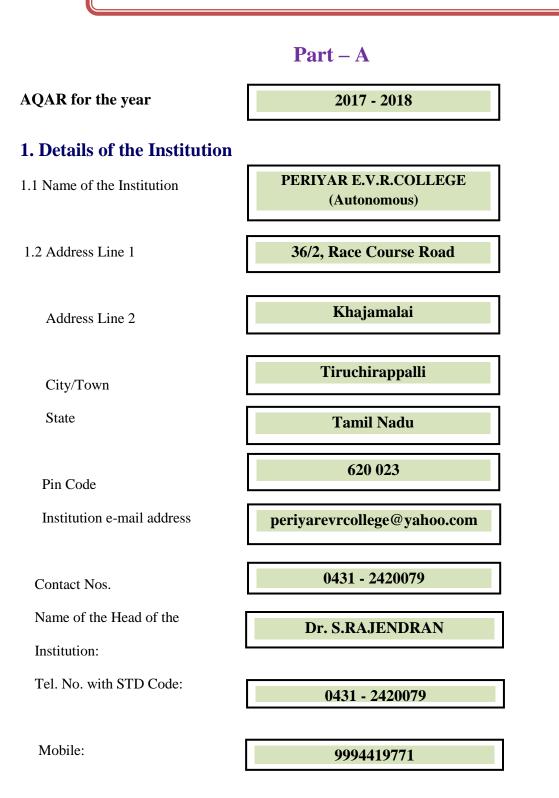




11.18

PRINCIPAL PRINCIPAL PERIYAR E.V.R. COLLEGE, TIRUCHIRAPALLI-620 023. D.O.CODE CI. 102

The Annual Quality Assurance Report (AQAR) of the IQAC



Name of the IQAC Coordinator:	Dr. S. GANGA
Mobile:	9443532042
IQAC e-mail address:	pevrciqac2018@gmail.com
1.3 NAAC Track ID	TNCOGN14811
1.4 NAAC Executive Committee No. & Date:	EC/39/RA/10 dated 21-05-2006
1.5 Web site address:	www.periyarevrcollege.ac.in

Web-link of the AQAR:

http://www.periyarevrcollege.ac.in/IQAC

1.6 Accreditation

S. No.	Cycle	Grade	CGPA	Year of Accreditation	Validity Period
1	1 st Cycle	Three Stars ***		07-02-2000	5 Years
2	2 nd Cycle	B +		21-05-2006	5 Years
3	3 rd Cycle	Α	3.01	2016-2017	7 years

1.7 Date of Establishment of IQAC:

01.01.2005

1.8 Details of the previous year's AQAR submitted to NAAC after the latest Assessment and Accreditation by NAACNAAC Accredited date : 28.03.2017

1.9 Institutional Status University State ✓ Central The state Private
Affiliated College Yes 🖌 No
Constituent College Yes No 🗸
Autonomous college of UGC Yes 🖌 No
Regulatory Agency approved Institution Yes 🖌 No
Type of Institution Co-education ✓ Men Women Urban ✓ Rural Tribal
Financial Status Grant-in-aid UGC 2(f) ✓ UGC 12B ✓
Grant-in-aid + Self Financing Totally Self-financing
1.10 Type of Faculty/Programme
Arts 🗸 Science 🗸 Commerce 🗸
Law PEI TEI (Edu)
Engineering Health Science Management
Others (Specify)

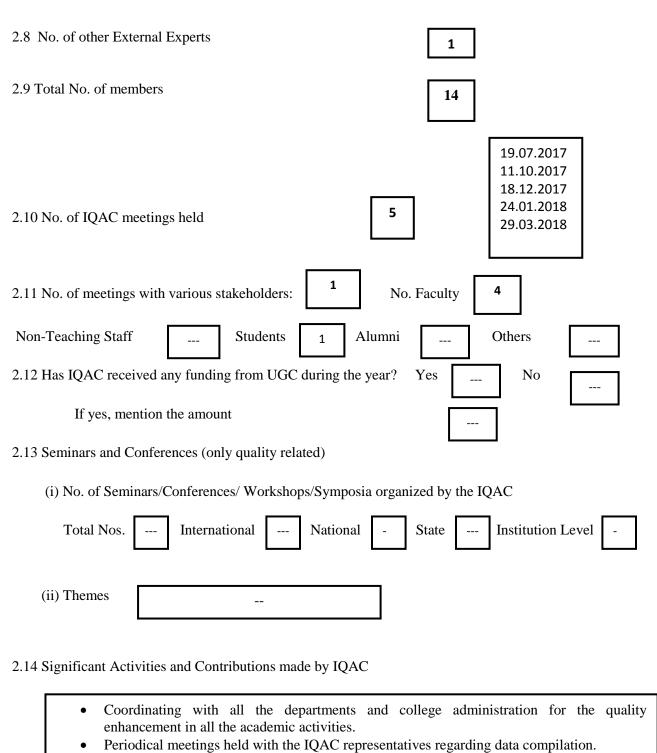
i. AQAR –submitted to NAAC on (2016 -2017)

17 September 2018

BHARATHIDASAN UNIVERSITY, Tiruchirappalli - 620 024, Tamil Nadu, INDIA 1.11 Name of the Affiliating University 1.12 Special status conferred by Central/ State Government-- State Government Autonomy by State/Central Govt. / University 1 University with Potential for Excellence UGC-CPE ---DST Star Scheme UGC-CE ____ ---UGC-Special Assistance Programme ----DST-FIST ---Any other (Specify) UGC-Innovative PG programmes ------------UGC-COP Programmes

2. IQAC Composition and Activities

2.1 No. of Teachers	8
2.2 No. of Administrative/Technical staff	1
2.3 No. of students	2
2.4 No. of Management representatives	
2.5 No. of Alumni	1
2. 6 No. of any other stakeholder and community representatives	
2.7 No. of Employers/ Industrialists	1



• Performance Analysis and Evaluation from feedback.

2.15 Plan of Action by /Outcome

The plan of action chalked out by the IQAC towards quality enhancement and the outcome achieved by the end of the year

Plan of Action	Achievements
Research:	A proposal was sent to the DST-FIST
Planned to apply for funding agencies	
Projects	Major Research Project, Physics Department.
Faculty members were encouraged to	Project amount is Rs.13,14,000/-
apply for Minor & Major Projects	
To cater the needs of slow learners through	Remedial classes conducted to help the slow
remedial classes	learners to improve their academic performance.
To observe and celebrate the important	Thanthai Periyar Birth Day celebrated on
days.	17.09.2017.
AQAR Report for the year 2016 – 2017	AQAR Report for the year 2016 – 2017 was
To conduct External audits in all the	submitted.
departments by the External Subject	External audit was conducted in all the
experts.	departments by the External Subject experts
···F ·····	and through students' evaluation.
Board of Studies Meeting:	The Modified Choice Based Credit System was
	implemented for the first year UG-BCA and IPG
	Visual Communication from 2017 -2018 onwards.

* Academic Calendar of the year 2017 - 2018 enclosed as Annexure I

execute its functions.

2.15 Whether the AQAR was placed in statutory body	Yes 🗸	No
Management Syndicate	Any other body	 ✓
Provide the details of the action taken		
> The Committee of IQAC was	reconstituted by the	Principal to

➤ The Plans and Activities for the year 2017-2018 decided by the IQAC were approved by the College Council.

CRITERION – I

<u>1. Curricular Aspects</u>

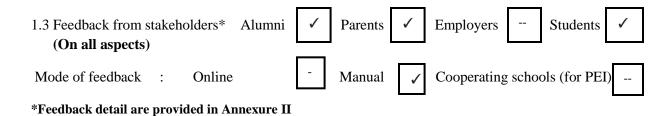
1.1 Details about Academic Programmes

Level of the Programme	Number of existing Programmes	Number of programmes added during the	Number of self-financing programmes	Number of value added / Career Oriented
Ph.D (F.T./P.T.)	14	year		programmes
PG	14	1		
UG	15	1		
PG Diploma	1			
Advanced Diploma				
Diploma	-			
Certificate				
Others	11			
(M.Phil. F.T./P.T.)				
Total	55			
Interdisciplinary		-	-	CLP
Innovative		-	-	-

1.2 (i) Flexibility of the Curriculum: CBCS/Core/Elective option / Open optional

- MCBCS is followed by all the departments with core and elective options.
- Non Major Elective (NME) and Skilled Based Elective (SBE) courses are optional courses.
- (ii) Pattern of programmes:

Pattern	Number of programmes
Semester	44
Trimester	
Annual	11



1.4 Whether there is any revision/update of regulation or syllabi, if yes, mention their salient aspects.

No, Revision was done for 2017-2018 admitted batches in UG and PG. The syllabus is revised by Board of Studies of the departments once in three years to keep pace with the latest developments and to make the students employable. All the staff members were the members of the board. A subject expert, a nominee from the Bharathidasan University, an alumnus of the department discussed and decided the changes. So, the next revision will be in 2018 - 2019.

As two Programmes are newly added, the board of studies were framed and the syllabus for M.Sc., Visual Communication and Bachelor of Computer Application (BCA) were finalized. These programmes are added with the already existing programmes

1.5 Any new Department/Centre introduced during the year. If yes, give details.

Yes,

Bachelor of Computer Application (BCA)Course was started as a new department.

M.Sc., Visual Communication programme was offered by the Department of Visual Communication.

CRITERION – II

2. Teaching, Learning and Evaluation

2.1 Total No. of permanent faculty

Sl.No	Department	Associate Professors	Asst. Professors	Professors	Others	Total
1	Principal	1	-			1
2	Tamil	7	9			16
3	English	12	8			20
4	History	6	8			14
5	Economics	6	5			11
6	Commerce	8	10			18
7	Mathematics	7	7			14
8	Statistics	1	8			9
9	Physics	6	9			15
10	Chemistry	4	13			17
11	Botany	5	8			13
12	Zoology	2	9			11
13	Geography	1	2			3
14	Computer Science	4	4			8
15	Visual communication	-	2			2
16	BCA	-	1			1
17	Librarian	-	-		1	1
	Total	70	103		1	174

Associate	Assistant	Professors	Others
Professors	Professors		
70	103		1 Librarian
	Professors	Professors Professors	Professors Professors

2.2 No. of permanent faculty with Ph.D.

142	
	142

Sl.No	Department	No. of Permanent faculty with Ph.D			
1.	Principal	1			
2.	Tamil	15			
3.	English	9			
4.	History	9			
5.	Economics	10			
6.	Commerce	18			
7.	Mathematics	12			
8.	Statistics	8			
9.	Physics	13			
10.	Chemistry	15			
11.	Botany	13			
12.	Zoology	9			
13.	Geography	3			
14.	Computer Science	5			
15.	Visual communication	1			
16.	BCA	1			
	Total	142			

SI.N o.	Department	Asst. Associate Professors Professors		Professors		Others		Total			
		(R)	(V)	(R)	(V)	(R)	(V)	(R)	(V)	(R)	(V)
1	Commerce		1								1
2	Chemistry		1								1
3	Zoology		2								2
4	Geography		10								10
5	Visual Communication		6								6
	Total		20								20

2.3 No. of Faculty Positions Recruited (R) and Vacant (V) during the year

2.4 No. of Guest and Visiting faculty and Temporary faculty

Sl.No	Department	Number of Guest Faculty	Number of Visiting faculty	Temporary faculty
1	Tamil	6		
2	English	6		
3	Commerce	4		
4	Mathematics			1
5	Physics	1		
6	Chemistry	5		
7	Geography	6		
8	Computer Science	4		
9	Visual communication	3		
	Total	35		1

Guest Lecturers (Shift – II) : 36

CLP Programmers : 8

Sl.No	Department	Intern	ationa	l Level	Natio	nal Lev	el	State	Level	
	-	А	Р	RP	А	Р	RP	А	Р	RP
1	Tamil					1				
2	English		1		2	3		1	1	6
3	History	2	2		3	3	1	4	2	1
4	Economics		6		11	6	8			
5	Commerce	6	6		2	-	-	1	-	1
6	Mathematics		7			3		9		9
7	Statistics			1	6		2	2		
8	Physics	4	2	1	7	4	4			2
9	Chemistry	1	3	5	6	11	1	1	4	2
10	Botany	12	10		30	10	6			
11	Zoology	5			14		1	1		
12	Geography				1					2
13	Computer Science	5	1		6		1			
14	Visual communicatio n	-	-	-	-	-	-	-	-	1
15	BCA	-	-	-	-	-	-	-	-	-
	Total	35	38	7	88	41	24	19	7	24
A-Att	ended	P- Pre	sented	ed RP- Resource Person						

2.5 Faculty participation in conferences and symposia:

2.6 Innovative processes adopted by the institution in Teaching and Learning:

- Differential approaches to support slow learners and advanced learners.
- Effective implementation of academic schedule and teaching plans
- Involving experts from industry and other research and academic institutions
- Use of ICT in teaching and learning
- Prevalence of student centric learning environment
- Mentor and Mentee relationship
- Continuous evaluation process and transparency in evaluation methods
- Grievance redress mechanism for evaluation process
- Student participation in organizing academic programs

2.7 Total No. of actual teaching days during this academic year

181

2.8 Examination/ Evaluation Reforms initiated by the Institution:

Examination/ Evaluation Reforms

- As per the recommendations made by the committee set up for deciding the course structure, all the UG and PG programmes have uniform pattern of structure and credit value for each semester.
- After the recommendations of the academic council and boards of studies of the departments, modified choice based credit system was introduced in 2015-16.
- A new system of bio-data from each student was collected in order to categorize the results according to the requirements of the government.
- Internal Marks Register was fully formatted with the signature of the staff who handled the respective subjects.
- Those failed in practical exams can appear for the practical exams in the consecutive semesters.
- 2.9 No. of faculty members involved in curriculum restructuring/revision/syllabus development as member of Board of Study/Faculty/Curriculum Development/ workshop.

SI.No	Department	No. of members involved		
1	Tamil	16		
2	English	20		
3	History	14		
4	Economics	11		
5	Commerce	18		
6	Mathematics	14		
7	Statistics	9		
8	Physics	15		
9	Chemistry	17		
10	Botany	13		
11	Zoology	11		
12	Geography	3		
13	Computer Science	8		
14	Visual communication	2		
15	BCA	1		
	Total	172		

2.10 Average percentage of attendance of students

82.64

Sl.No	Department	Average percentage of attendance of students
1	Tamil	78.86
2	English	86.85
3	History	65.11
4	Economics	82.64
5	Commerce	88.00
6	Mathematics	92.00
7	Statistics	89.00
8	Physics	92.50
9	Chemistry	90.50
10	Botany	84.27
11	Zoology	80.00
12	Geography	67.37
13	Computer Science	85.59
14	Visual communication	73.33
15	BCA	83.59
	Overall Average	82.64

2.11 Course/Programme-wise distribution of pass percentage:

Sl.No	Department		Pass Percentage	
		UG	PG	M.Phil
1	Tamil	92.26	99.47	100
2	English	86.30	87.00	100
3	History	61.54	70.00	-
4	Economics	78.33	100	100
5	Commerce	48.30	70.10	100
6	Mathematics	66.00	64.29	94.25
7	Statistics	100	100	100
8	Physics	62.50	59.09	100
9	Chemistry	72.50	51.50	100
10	Botany'	93.15	100	-
11	Zoology	90.00	100	100
12	Geography	84.16	85.50	100
13	Computer Science	78.03	100	100
14	Visual Communication	79.40	-	-
15	BCA	-	-	-

2.12 How does IQAC Contribute/Monitor/Evaluate the Teaching & Learning processes:

Contribution: IQAC Applied for RUSA fund and an amount of 2 crores was sanctioned.

Monitoring: The periodic meetings of IQAC, deliberate on teaching quality through feedbacks and monitors learning through the students' academic performance and results.

Evaluation: The teaching-learning is evaluated through the External audits conducted in all the departments by the External Subject experts and through students' evaluation.

2.13 Initiatives	undertaken	towards	faculty	development	

Sl.No	Department	Number of faculty benefitted					
		Refresher courses	Orientation programmes	Staff training	Workshop		
1	Tamil	2					
2	English			5			
3	History	2			4		
4	Economics	2					
5	Commerce	3					
6	Mathematics	2					
7	Statistics	2	1				
8	Physics				2		
9	Chemistry						
10	Botany	5	1				
11	Zoology						
12	Geography	2			1		
13	Computer Science	1					
14	Visual communication						
15	BCA	1					
	Total	22	2	5	7		

2.14 Details of Administrative and Technical staff:

Category	Number of Permanent Employees	Number of Vacant Positions	Number of permanent positions filled during the Year	Number of positions filled temporarily
Administrative Staff	20	41	2	PTA - 4 PD-I - 5 (outsource)
Technical Staff	2			

CRITERION – III

3. Research, Consultancy and Extension

3.1 Initiatives of the IQAC in Sensitizing/Promoting Research Climate in the institution:

- A research committee has been constituted in the college to Guide and motivate the faculty members to carry out their research activities.
- The research committee meets to discuss about the latest trends in the research activities and steps to be taken to promote research activities in the Institution.
- The IQAC distributes TNSCST, DST, DBT, MOEs and UGC guidelines of major, minor research projects, seminars and workshops and also proposals to apply for the above programs to funding agencies for financial support.
- It motivates the faculty to participate in seminars and present papers.
- It also encourages the teaching staff to publish articles in peer reviewed journals.

Sl.No	Department		Completed	Ongoing	Sanctioned	Submitted
1	Physics	Number	-	1	1	-
		Outlay Rs. in Lakhs	-	10.58	13.14	-
2	Botany	Number	-	1	-	-
		Outlay Rs. in Lakhs	-	14.85	-	-
3	Zoology	Number	-	1	-	-
		Outlay Rs. in Lakhs	-	13.95	-	-

3.2 Details regarding major projects

3.3 Details regarding minor projects:

Sl.No	Department		Completed	Ongoing	Sanctioned	Submitted
1	Physics	Number	-	1	1	-
		Outlay Rs. in Lakhs	-	1	5	-
2	Botany	Number	-	2	2	-
		Outlay Rs. in Lakhs	-	2	2	-
3	History	Number	-	1	1	-
		Outlay Rs. in Lakhs	-	1	.10	-

Sl.No	Department		r Review ournal		eer Review ournal	e- J	ournals		erence eedings	
		Ι	Ν	Ι	Ν	Ι	Ν	Ι	Ν	Others
1	Tamil		2							
2	English			1						
3	History	2							2	1
4	Economics	1								
5	Commerce	7						2	1	
6	Mathematics	24						8		
7	Statistics	1								
8	Physics	9	4							
9	Chemistry					3	7			
10	Botany	3								
11	Zoology	7	1							
12	Geography	4								
13	Computer	10	1					1	1	
	Science									
14	Visual									
	communication									
15	BCA	3								
	Total	71	8	1		3	7	11	4	1

3.4 Details on research publications:

3.5 Details on Impact factor of publications:

Range	0.132 - 5.76	Average	4.72	h-index	15.72	Nos. in SCOPUS	-	
-------	--------------	---------	------	---------	-------	----------------	---	--

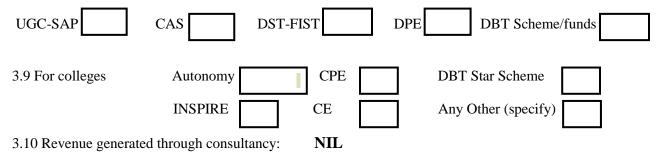
3.6 Research funds sanctioned and received from various funding agencies, industry and other organizations

Department	Nature of the Project	Duration Year	Name of the funding	Total grant Sanctioned	Received (Rs.)
			Agency	(Rs.)	
Botany	Major projects	2017-2019	DST-SERB	14,85,000	7,70,000
	Minor Projects	2017-2018	TANSCHE	1,00,000	1,00,000
	Students research	2017-2018	TNSCST	10,000	10,000
	projects				
	Any other(Specify)	-	-	-	-
	Total	-	-	15,95,000	8,80,000
Physics	Major project	2017-18	CSIR	13,14,000	0,58,000
	Minor Projects	2017-2018	TNSCST	1,00,000	50,000
	Total			14,14,000	11,08,000
History	RGNF	2017-2019	UGC – RGNF	10,000/-	NIL
	Total			10,000/-	

3.7 No. of books published:

Sl.No	Department	With ISBN No.	Without ISBN No.	Chapters in Edited Books
1	Tamil	2	5	
2	English			6
3	History	1		
4	Botany			2
	Total	3	5	8

3.8 No. of University Departments receiving funds from



3.11 No. of conferences organized by the Institution

	Internation	National	State	University	College
	al				
Number	-	4	-	-	5
Sponsoring Agencies	-	1.CICT, Chennai 2. UGC 3. IAS & INSA	-	-	SELF

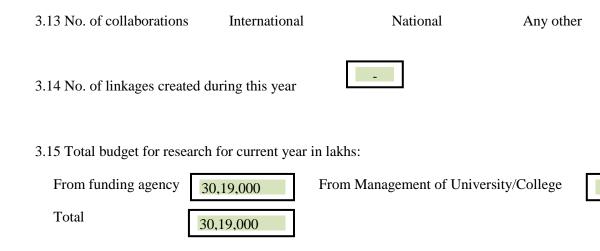
3

3.12 No. of faculty served as experts or chairpersons

45	







3.16 No. of patents received this year

Type of Patent		Number
National	Applied	
	Granted	
International	Applied	
	Granted	
Commercialised	Applied	
	Granted	

-

3.17 No. of research awards/ recognitions received by faculty and research fellows of the Institute

International	National	State	University	Dist	College	Total
01	04	02	-	-	-	07

S.No.	Name of the Faculty	Department	Award	Venue	Date
1.	Dr. N.	History	Tax Payer in	Central Board of	
	Seethalakshmi		Bronze	Direct Taxes,	
			Category	Ministry of Finance,	
				Government of India	
2.	Dr. S. Xavier	History	Best Teacher	Parry Foundation,	17.09.2017
			Award	Chennai	
3.	Dr. K. Sasikumar	Botany	Best	Human Rights	29.07.2017
			Researcher	Protection, Chennai	
			State Award		
			2017		
4.	Dr. M.	Botany	II Prize in	National Conference	02.03.2018
	Manoranjitham		Poster	on	
			Presentation	"Biotechnological	
				Innovations in Socio	

				Economic Development (BISED-2018), JJ College of Arts and Science, Pudukkottai	
5.	Dr. G. Sujatha	Botany	I Prize in Poster Presentation	"International Symposium on Innovations and Advancements in Agriculture and Plant Sciences", Dhanalakshmi Srinivasan Agricultal College, Perambalur	23.05.2018
6.	Dr. P. Thirunavukarasu	Mathematics	Bharat Ratna Dr.Abdul Kalam Gold Medal Award	Global Economic Progress & Research Association, New Delhi	08.03.2018
7.	Dr. P. Thirunavukarasu	Mathematics	Bhartiya Udyog Ratan Gold Medal Award	Global Economic Progress & Research Association, New Delhi	08.03.2018

3.18. No. of faculty from the Institution who are Ph. D. Guides and students registered under them

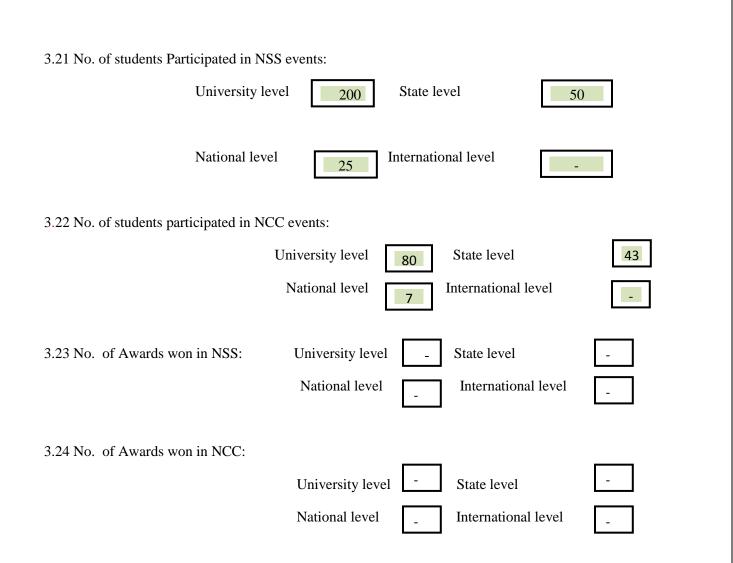
No. of Ph.D. Guides	No. of students registered
76	169

3.19. No. of Ph.D. awarded by faculty from the Institution



3.20. No. of Research scholars receiving the Fellowships (Newly enrolled + existing ones)

Fellowship	Existing Ones	Newly Enrolled
JRF	6	1
SRF	4	-
Project Fellow	2	-
Others (ICSSR)	2	-



3.25 No. of Extension activities organized:

University Forum	1
College Forum	1
NCC	16
NSS	32
YRC and	11
Women Empowerment Cell	-

3.26 Major Activities during the year in the sphere of extension activities and Institutional Social Responsibility

Extension Activities:

- NSS conducted camps on importance of education, health and hygiene, pollution free environment and plantation of trees.
- NSS volunteers participated in the Rally on "World Population Day" and "Voters awareness".
- NSS volunteers observe Republic and Independence Day celebrations regularly.
- Regular camps on Blood donation and Eye donation.
- Students are encouraged to participate in State and National level Sports Programmes and Fine Arts Programmes.

Institutional Social Responsibility

- YRC and RRC Celebrated important National and International days such as Teachers' Day, National Nutritional Week, World AIDS Day, Women's Day, World Water Day and World Health Day.
- Consumer Club conducted meetings on issues such as Consumer Protection and Consumer Health.
- Women Cell of our College conducted programmes on Yoga for Staffs and Students regularly.

Criterion – IV 4. Infrastructure and Learning Resources

4.1 Details of increase in infrastructure facilities:

Facilities	Existing	Newly created	Source of Fund	Total
Campus area	52.62 acres			52.62 acres
Class rooms	39323.58 Sq. Ft (70 Class Rooms)			39323.58 Sq. Ft (70 Class Rooms)
Laboratories	27193.84 Sq. Ft. (15 Labs)			27193.84 Sq. Ft. (15 Labs)
Library	2551.06 Sq. Ft. (General Library)			2551.06 Sq. Ft. (General Library)
Auditorium (Two)	9548.02 Sq.Ft.			9548.02 Sq.Ft.
Hostel (Boys)	11820 Sq. ft. (52 Rooms)			11820 Sq. ft. (52 Rooms)
No. of important equipments purchased (≥ 1.0 lakh) during the current year.	30			30
Value of the equipment purchased during the year (Rs. in Lakhs)	8,55,350			8,55,350
Others	Principal's Office - 1500 Sq.Ft			Principal's Office - 1500 Sq.Ft
	Common Room - 800 Sq.Ft.			Common Room - 800 Sq.Ft.
	Canteen:- 726.56 Sq. Ft.			Canteen:- 726.56 Sq. Ft.
	Play Ground - 5 acres			Play Ground - 5 acres

4.2 Computerization of administration and library

- College administrative office is computerised with seven computers, four printers and scanners.
- Salary of the faculty and student's scholarship are made through ECS, based on generated database system.
- The library is computerised using e-granthalaya (eg3) and Data entry process is on. UGC INFLIBNET (Information Library Network), is subscribed for an access of 75000 e-books and 3,500 e-journals and N-List enhances e-learning.

4.3 Library services:

Details	Exis	sting	Newly	y added	Total		
	No.	Value (Rs.)	No.	Value (Rs.)	No.	Value (Rs.)	
Text Books	50610		683	270000	51293		
Reference Books	22041		300		22341		
e-Books							
Journals	81	151062	0	0	81	151062	
e-Journals							
Digital Database							
CD & Video	166	15896	0	0	166	15896	
Others (specify)							

4.4 Technology up gradation (overall)

	Total Computers	Computer Labs	Internet	Browsing Centres	Computer Centres	Office	Depart- ments	Others
Existing	230	3	11		1	1	15	1
Added	10							
Total	240	3	11		1	1	15	1

4.5 Computer, Internet access, training to teachers and students and any other programme for technology up-gradation (Networking, e-Governance etc.)

Computer Literacy Programme is offered to the first year UG students.
The Principal's Office and all the departments have been connected with Internet feature.
In the Commerce Department a small Multimedia room is set for the students to present their seminars, synopsis viva-voce etc
All the departments are provided with Lenova i3 computers, Xerox Machine and

LCD. Research students utilize the LCD for their power point presentation.

- 4.6. Amount spent on maintenance in lakhs :
- i) ICT
- i) Campus Infrastructure and facilities
- iii) Equipments

iv) Others

Total

Maintained by PWD

Rs.20, 000 per annum sanctioned from State fund to every department

3.0 Lakhs

Criterion – V

5. Student Support and Progression

5.1 Contribution of IQAC in enhancing awareness about Student Support Services

Student Support Services

- The IQAC monitored the formation of various Committees at the beginning of academic year for the smooth functioning of the college activities. Accordingly each Committee has a representation of the student community.
- The Students' Welfare Department provides necessary information to students with regard to job opportunities.
- The Sports and Cultural Departments through its students representatives inform the students with regard to Sports and cultural activities to be organized in the college
- Personal counselling given by the tutorial ward to reduce the drop outs.
- At the suggestion of the IQAC, the college has established a Disciplinary committee, AntiRagging Committee and a Committee against Sexual harassment of Women headed by senior faculty members of the College.

5.2 Efforts made by the institution for tracking the progression

- Progression tracking has been done by comparing with previous years progress.
- Students were given awareness and training to participate more and more in Extension activities.
- The college follows Mentoring System. Personal guidance on both academic and non-academic matters is made available to the students.
- The performance of the students in IA tests and Semester End examinations enables to identify them as slow and advanced learners.
- The students progression is also tracked through their presentation in Seminars, Debate, Quiz and other curricular and co-curricular activities.
- Students feedback
- Heads of all the departments hold meeting with the students from time to time. Students are persuaded to take maximum benefit of various facilities made available to them by the Institution.
- Suggestion Boxes are kept in the college premises.

5.3 (a) Total Number of students

Gender	UG	PG	M.Phil	Ph.D	Total
Boys	818	161	70	14	1063
Girls	472	142	96	22	732
TOTAL	1290	303	166	36	1795

(b) No. of students outside the state



Women

(c) No. of international students

Men	No.	%	
men	1063	59.22	

No.	%
732	40.78

		Las	t Year ((2016 - 2017)							
General	SC	ST	OBC	Physically	Total	General	SC	ST	OBC	Physically	Total
				Challenge						Challenge	
23	812	45	980	d 14	1860	5	683	37	1070	d 15	1795
23	012	43	900	14	1000	5	005	51	10/0	15	1795
Demand ratio : 3:1						Drop	out:	1%			

5.4 Details of student support mechanism for coaching for competitive examinations (If any)

- Botany for Competitive Examinations is a part of the syllabus and the students are trained to face the competitive exams.
 The Dept. of English introduced a Course for Students of PG in 2012 titled "English for Higher Education". It aimed at enabling outgoing students to write Competitive Exams like NET, SLET, TET, PG TRB and other exams.
 The General Library has been equipped with updated with books related to the paper.
 The college has a separate placement cell for the benefit of the students. The Cell disseminates information on job opportunities and conducts coaching classes and training
 - programmes pertaining to placement. There is a placement coordinator for the entire college and each department has a placement officer. They coordinate the placement the placement activities with the placement cell and train the students for aptitude test, group discussion, technical and HR interviews. There is a separate entrepreneur development cell which organizes special awareness programmes on the values of entrepreneurship.

No. of students beneficiaries



5.5 No. of students qualified in these examinations

NET	1	SET/SLET	3	GATE	-	CAT	-
IAS/IPS etc	-	State PSC	-	UPSC	-	Others	-

5.6 Details of student counseling and career guidance

Student Counselling:	
Tutors in-charge meet the students regularly and give counselling to them in ac personal progression.	ademic and
Career Guidance:	
Training and Placement Cell is an integral part of our college. The cell	
function all through the year towards generating placement and training of	opportunities for
the students.	
> To motivate the students to participate and be successful in comp	petitive
examinations	
To provide requisite training to students in the area of communica problems solving skills and interpersonal skills.	tion skills,
> To organize campus interviews for final year students with industry	ries and
corporate sectors of repute from all over India.	liob ullu
	1
To promote entrepreneurial competence among the students to ma	ike mem
entrepreneurs.	
To coordinate development programmes assisted by the Governm	ent agencies to
emancipate the young minds.	
1	

No. of students benefitted



5.7 Details of campus placement

	On campus					
Number of Organizations	Number of Students	Number of Students	Number of Students Placed			
Visited	Participated	Placed				
5	100	32	13			

5.8 Details of gender sensitization programmes

- Yoga Stress Management thorough meditation.
- Awareness on Health and Hygiene on September 2017.
- Celebration of "International Women's Day on 08.03.2018
- Awareness on Legal issues on 08.03.2018.

5.9 Students Activities

5.9.1 No. of students participated in Sports, Games and other events

State/ University level	52	National level	-	International level	-
No. of students participated in culture	ral events	;			
State/ University level	23	National level	-	International level	-
5.9.2 No. of medals /awards wor	n by stude	nts in Sports, Ga	mes and o	ther events	
Sports : State/ University level	2	National level	-	International level	-
Cultural: State/ University level	-	National level	-	International level	-

5.10 Scholarships and Financial Support

Scholarships and Financial Support	Number of Students	Amount (in Rs.)
Financial support from institution		
Einen siel auge auf from sourcement	SC/ST: 2196	1,81,71,360
Financial support from government	OBC: 757	14,21,729
Medium Fund for the UG students in Tamil Medium - given by the Government	1166	4,66,400
Scholarship for SC/ST Ph.D Scholars from DCE	2	1,08,000
Financial support from other sources:		
MHRD merit scholar ship for scoring highest mark	Nil	
Number of students who received International/ National recognitions	Nil	

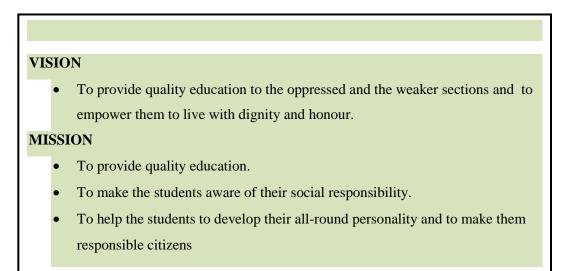
5.11 Student organised / initiative	es			
Fairs : State/ University level	-	National level	_	International level
Exhibition: State/ University level	3	National level	-	International level
5.12 No. of social initiatives undertaken by the students				

5.13 Major grievances of students (if any) redressed: NIL

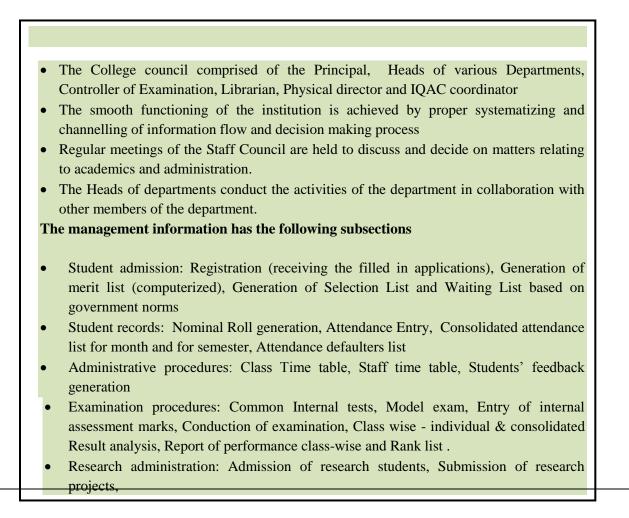
CRITERION – VI

6. Governance, Leadership and Management

6.1 State the Vision and Mission of the institution



6.2 Does the Institution has a management Information System



6.3 Quality improvement strategies adopted by the institution for each of the following:

6.3.1 Curriculum Development

- The syllabus is reviewed and revised every three years. The major restructuring is done periodically after taking into consideration the feedback from all the stakeholders such as alumni, employers, and academic experts from educational institutions.
- While reviewing the syllabus socially relevant and job oriented contents are given due importance.
- External Academic auditing was done in all the departments for the first time in the academic year 2015 2016 for UG and PG

6.3.2 Teaching and Learning

- ICT enabled teaching & learning.
- Seminars, assignments and group discussions for students.
- Preparing Academic calendar and Teaching plans.
- Participating in the Orientation and Refreshers courses, etc.
- Under Tamil Nadu Students Welfare Scheme all the U.G students are given laptop to facilitate effective learning enable easy access to internet.

6.3.3 Examination and Evaluation

- Bio-data from each student was collected in order to categorize the results according to the requirements of the government.
- Revaluation system for MPhil was introduced from April 2015 onwards.
- Results would be published within 30 days
- After the recommendations of the academic council and boards of studies of the departments, modified choice based credit system was introduced in 2015-16.
- Internal Marks List Register was fully formatted with the signature of the staff who handled the respective subjects.
- Those failed in practical exams can appear for the practical exams in the consecutive semesters.

6.3.4 Research and Development

- Students enrol in M.Phil., and Ph.D., courses after clearing the entrance exam (MCQ) and oral interview
- Currently, faculty are engaged in one minor and five major research projects supported by the UGC. Other research projects include those supported by the Department of Science and Technology and other international funding agencies.
- Postgraduate research has been encouraged by the introduction of project work.
- Post graduate students apply for various funding agencies such as TNSCST, TANSCHE etc. for their project
- Many students were in receipt of RGNF for their doctorate study. This year one student from zoology department has got selected for RGNF
- Faculty and research scholars publish their research papers in peer review journals with impact factor
- Students and faculty present papers in the National and International seminars and conferences
- 6.3.5 Library, ICT and physical infrastructure / instrumentation

Library

Networking has been installed in the library which facilitates access of information on various types such as online databases, e-journals, e- books, digitally through networked systems. Access may be allowed online remotely through internet or intranets.

Information and Communication Technology

The ICT facilities and other learning resources are adequately available in the institution for academic and administrative purposes. The staff and students have access to technology and information retrieval on current and relevant issues. The multimedia language lab and computer laboratories provide students opportunities for hands-on training. Every department has been provided with a laptop and a portable/mounted LCD projector.

Physical infrastructure / instrumentation

Total area owned by the college in its name is 223516 Sq. Ft. We have 70 class rooms, buildings to house administrative offices, staff rooms, 15 well equipped laboratories, a general library, residential area for boys, browsing center, a room for the Computer Literacy Program (CLP), two auditoriums, a big playground for 5 acres, and a canteen. All the large halls have LCD and screen facilities. In order to ensure safety and security of the campus community, the College is under central surveillance with the installation of CCTVs at several locations on campus.

6.3.6 Human Resource Management

- Appointments of qualified teachers are made by the Teachers Recruitment Board constituted by the Government of Tamil Nadu, strictly following the reservation norms.
- For every academic year, the workload for each department is prepared and sent to the Directorate of Collegiate Education. Vacancies are notified and may be filled during transfer counselling.
- Orientation and training programmes are periodically organised for new recruits. In order to enhance capacities of staff need-based training/workshops are organised for faculty, administrative, and supportive staff.
- Training and Placement Cell of the college frequently organises awareness programmes, counselling and motivation programmes and training programmes.

6.3.7 Faculty and Staff recruitment

• As we are a Government Institution the process of recruitment is done by the Government through Teachers Recruitment Board. Non-teaching staff are recruited through employment exchange

6.3.8 Industry Interaction / Collaboration

- Experts and Successful entrepreneurs are invited for creating awareness among the students on the value of self-employment.
- Training and Placement Cell keeps in touch with companies to conduct the Oncampus interviews to recruit the job seekers.

6.3.9 Admission of Students

- The college strictly follows the norms and guidelines prescribed by the Government of Tamil Nadu.
- The students are selected for admission to various courses at U.G and P.G level through single window counselling.
- Marks secured by the candidates in subject concerned in Higher Secondary for UG courses and Part III marks in degree courses for PG are the main criteria for admission.
- The college conducts entrance test and interview for the admission to M.Phil., and Ph.D., courses.
- The prospectus and the college calendar provides details of the College, different courses offered and their eligibility criteria college calendar.
- M.Phil., and Ph.D., enrolment are done following the norms laid down by the Bharathidasan University, Trichy

6.4 Welfare schemes for

Teaching	Government Health Insurance Scheme, General and contributory Pension Scheme, Loan facility through Cooperative Thrift Society, Pongal Ex gratia, FIP, Maternity leave, Festival Advance, Medical Leave, Earned leave.
Non- teaching	.Government Health Insurance Scheme, General and contributory Pension Scheme, Loan facility through Cooperative Thrift Society, Pongal Ex gratia, FIP, Maternity leave, Festival Advance, Medical Leave, Earned leave.
Students	Scholarships, Group Insurance, Free bus pass and subsidized students train pass, Free Government laptops for students, Tuition fee waived for all students by the Government and a Co-operative Society

6.5 Total corpus fund generated

6.6 Whether annual financial audit has been done

Yes

No

Type of Audit	External		Internal		
	Yes/No	Agency	Yes/No	Authority	
	Yes	Subject experts	No		
Academic		(Associate			
		Professors and			
		above) from other			
		colleges			
Administrative	Administrative Yes AG and		Yes	The Principal and	
		Government Audit		Academic council	
		for every year			

6.7 Whether Academic and Administrative Audit (AAA) has been done?

6.8 Does the University/ Autonomous College declare results within 30 days?

For UG Programmes

Yes	No
Yes	N

Jo	
No	

For PG Programmes

6.9 What efforts are made by the University/ Autonomous College for Examination Reforms?

• The hall tickets for the examination are issued with scanned photographs, subject codes with respective examination dates and session.

Yes

Yes

- The method of submitting individual application forms for applying for examination was modified with a structured galley system which gives the details of the total number of papers to be written by the candidate.
- From the year 2015 April onwards, in order to have transparency of answer scripts, xerox copy of the answer scripts are issued directly to the students.
- After the recommendations of the academic council and boards of studies of the departments, modified choice based credit system was introduced in 2015-16.
- Revaluation system for MPhil was introduced from April 2015 onwards.
- Those failed in practical exams can appear for the practical exams in the consecutive semesters

6.10 What efforts are made by the University to promote autonomy in the affiliated/constituent colleges?

- Academicians and experts from the University are nominated as members of the Governing Body, Academic Council and Board of Studies of all Departments.
- Full academic freedom to make structural changes in the curriculum was given by the Bharathidasan University, Trichy to promote autonomy, however with a proper monitoring mechanism.
- The advantage inherent in autonomous status for colleges include flexibility to start new degree or post-graduate course with the approval of their respective Academic Councils after ensuring fulfilment of the norms prescribed by the university or UGC in terms of number of hours, curricular content and standards.
- Autonomous colleges, however, need to keep the university informed about such courses.
- Another important advantage in autonomy is the provision for continuous internal assessment of students semester-wise.
- 6.11 Activities and support from the Alumni Association
 - The college has a very active OSA comprising of many illustrious alumnae.
 - The annual general body meeting of the OSA is held every year. Many of our faculty are members of OSA.
 - We have a nominee from Alumni in the Internal Quality Assurance Cell.
 - They too play an active role in framing the syllabus in the Board of Studies meeting.

6.12 Activities and support from the Parent – Teacher Association

- The college has a very active PTA
- PTA funds for the appointment of support staff
- PTA meetings are conducted regularly
- The tutors meet parents individually and discuss the development of their ward

6.13 Development programmes for support staff

- Organising the Legal awareness programmes.
- Conducting free Eye camp.
- Providing loan facility through the cooperative thrift society.

6.14 Initiatives taken by the institution to make the campus eco-friendly

The College, on a regular basis, makes a thorough environmental assessment of the campus and implements healthy ecological practices in water and energy conservation and waste management. NSS volunteers regularly have a check on the cleanliness of the whole campus. More trees are planted. Some of the other eco initiatives are rain water harvesting system, Vermicomposting and Herbal garden.

CRITERION – VII

7. Innovations and Best Practices

- 7.1 Innovations introduced during this academic year which have created a positive impact on the functioning of the institution. Give details.
 - External Academic audit was done for each department to ensure quality and progress.
 - Saplings were planted inside the campus associating with Lioness Club members to increase the green cover of the campus
 - Autonomy was reviewed and extended successfully
 - Herbal Exhibition with more than 300 raw drugs was organized by Botany department to bring awareness amongst general public, students and colleagues, on identification and usage.
 - All the departments were provided with internet Wi-Fi facility
 - Mentor system is effectively practiced
 - Health sensitization programs were conducted
 - Students of Visual Communication Department had taken photographs and short films based on social issues that are prevalent in the society.
- 7.2 Provide the Action Taken Report (ATR) based on the plan of action decided upon at the beginning of the year
 - Many publications in journals of International standards by the faculty
 - Several seminars and workshops were organized.
 - All activities were carried out as per the Academic Calendar 2017-2018
 - Annual Quality Assurance Report for the year 2016-2017 was submitted to NAAC on 11.09.2018

7.3 Give two Best Practices of the institution (please see the format in the NAAC Self-study Manuals)

- All internal communications regarding NAAC and IQAR were digitized
- Accessible and tech savvy Principal inspecting and advising various committees on regular basis to get next cycle NAAC accreditation

7.4 Contribution to environmental awareness / protection

- Garbage free campus initiative
- Environmental awareness day was celebrated
- Tree planting awareness programme
- Environmental safety programme
- NSS students planted 100 trees in Navalurkuttapatu village during their NSS camp

7.5. Whether environmental audit was conducted?

Yes

7.6. Any other relevant information the institution wishes to add. (for example SWOC analysis)

Strengths

- Multi-Faculty College offering co-education in Arts, Science and Commerce disciplines and situated in prime location of the city.
- The College offers 15 UG courses and 14 PG Courses and all the departments that offer PG courses are research departments.
- The College is a confluence of faculty members of great scholarship and erudition. All the faculty members are fully qualified as per the UGC norms.
- Catering to the basic needs of students from rural as well as economically weaker sections of the society Government Scholarship for various categories is offered to almost all the students.
- This college follows transparent admission procedure.
- Extremely fair and transparent examination system.
- Well planned teaching, learning and evaluation practices.
- Many major and minor projects have been undertaken in various departments.
- Ragging-free campus.
- Decentralized administration through various committees.
- Faculty undergoes orientation and refresher courses to keep themselves updated on the latest trends in education and related areas.
- There is a high scope for students' progression from UG to Research level.
- Maintenance of good discipline and good academic temper.
- Good academic, financial and infrastructural support from Alumni.
- Effective functioning of IQAC, NSS, NCC, RRC, YRC, BDC, etc. units.

Weaknesses

- Inadequate academic-industry interaction.
- Most of the students are first graduates. Hence, the motivation level is very low.
- It attracts average quality students.
- Insufficient infrastructure.
- Frequent mobility of Principals and staff due to Government transfers.
- Placements are not upto the mark.
- Inadequate non-teaching/Lab Assistants in Lab Departments.
- Non-availability of staff quarters/Women's Hostel in college campus.

Opportunities

- Remedial coaching for slow learners.
- Participation in extracurricular activities facilitates the students to exhibit their latent talents.
- Shift system with comfortable college timings that facilitates the students to earn while they learn.
- Better utilization of ground for development of various sports facilities.
- Readying students to participate in TN Government Students Study Abroad Programme.
- Availability of land as a major resource for further expansion.

Challenges

- Further improvement of the infrastructure to keep pace with the student strength and performance.
- Distracting living conditions of students.
- To improve communication skills in English.
- To train the students in soft skills and to face competitive examinations and to face interviews.
- Survival in tough competitive environment of ICT.
- Proper internship training programmes for students.
- As the College does not have a full time Physical Education Staff, the students' interests
 and their latent talents in sports and games could not be channeled to aspire for greater
 goals and their participation at University / National level is very low.
- The College is well aware of its strengths, weaknesses, opportunities and challenges. Efforts are being taken to accelerate the strengthen strengths, overcome the weaknesses, utilize the opportunities and face and win the challenges in achieving the vision and mission of the institution.

IQAC Coordinator



PRINCIPAL PRINCIPAL PERIYAR E.V.R. COLLEGE, TIRUCHIRAPALLI-620 023. 0.0.CODE CL 10

Annexure – I

Academic Calendar 2017–2018

Month	Date	Activity	
June	18.06.2017	College reopening Day	
August	15.08.2017	Independence Day	
September	21.08.2017 to 24.08.2017	Internal Assessment Examination	
September	17.09.2017	Periyar's Birth Day (Founder's Day)	
October	12.10.2017 to 27.10.2017	Model Examination	
November	28.10.2017	College closes for the odd semester	
December	27.11.2017	College reopens for the even semester	
December	01.12.2017	World AIDS day	
December	24.12.2017	Periyar Anniversary Day	
January	12.01.2018	Pongal celebrations	
January	26.01.2018	Republic Day	
February	26.02.2018 to 28.02.2076	Internal Assessment Examination	
February	28.02.2018	National Science Day	
March	08.03.2018	International Women's Day	
March	27.03.2018 to 30.03.2018	Model Examination	
April	02.04.2018	Sports Day	
April	03.04.2018	College Day	
April	03.04.2018	Muthamzhil vizha	
April	07.04.2018	Convocation	
April	10.04.2018	College closes for the even semester examinations	

ANNEXURE - II

FEED BACK ANALYSIS FOR THE YEAR 2017 -2018

SI. No.	Stakeholder	Parameter	Excellent (%)	Good (%)	Average (%)	Needs Improveme nt (%)
		Curriculum	50	50		
		Library	62.5	37.5		
1.	Alumni	Infrastructure	100			
		Lab	87.5	12.5		
		Placement	18.75	25	43.75	12.5
		Organization and Management	50	50	50	30
		Infrastructure	60	40		
2.	Parents	Student support and progression	60	40		
		Placement	80	20		
		Healthy Practices	40	30	30	
		Curriculum	72.73	18.19	9.09	
		Faculty resources	72.73	18.19	9.09	
		Library	45.45	36.36	18.18	
3.	Students	Lab	63.63	27.27	9.09	
		Placement	50.90	45.45	3.63	
		Infrastructure	81.81	9.09	9.09	
		Extension activities	90.90	9.09		